
Spring 1: Extreme Environments Y2

Key books this term



The Great Storm Whale

Key Vocabulary:

Extreme environment: an extreme

environment is a habitat that is considered very hard to survive in due to its considerably extreme conditions such as temperature, accessibility to different energy sources or under high pressure adjusted to new conditions. Howled: this is an adjective to describe the wind. It means the wind is very strong and powerful.


Glistening: Something that's shiny with a shimmering light.

Key Questions?

Why did the whales not return in the summer? What materials did the whales find in the ocean?

Why did the family have to leave their home? How did the family keep each other warm in the ship?

How did Noi feel when the whales returned?




Narwhal The Arctic Unicorn

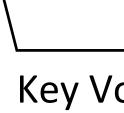
Key Vocabulary:

- Narwhal: these are toothed whales, related to killer whales and dolphins. They can reach 5 meters in length and weigh 1,800kg.
- Arctic: this is located in the north of our planet. It is often called the North Pole.
- Pod the name for a group of narwhals.
- Echolocation narwhals use clicking in the dark to help them navigate.

Key Questions?

- What do Polar bears eat? What animals live in the Arctic? How are the animals adapted for the
- environment they live in?
- -What will happen if all the ice melts? Why do the narwhals need to take quick breaths?
- What dangers do they face?





- Arctic Ocean: this is the coldest ocean in the world. In the middle of the Arctic is the North Pole. It is covered in ice all year round. Shoal of krill: these animals look like shrimp, but they're much smaller. They feed on algae under the sea

Blowholes – whales don't breathe through their mouths, but through blowholes on the tops of their heads.


Abyss: when the light in the ocean trickles out altogether, you reach the abyss. Trenches: this is even deeper than the abyss. Deep trenches plunge down into darkness.

Why is it hard for animals to survive in the Arctic? What animals would you expect to find in the North Pole?

What do blue whales eat? How do poplar bears keep warm? What animals would you find in the abyss? Who explored the deep trenches? Why is it hard for animals to survive in the abyss?

Key Vocabulary:

Key Questions:



Mama Panya's Pancakes

Key Vocabulary:


Baobab tree: this is a large tree, often called the tree of life, because it stores so much water. Kiswahili: Kenyans speak many languages, but the main ones are Kiswahili and English. Drinking-gourds: In Kenya, people store milk in gourds. This is common on Kenyan tribes. Thumb piano: this is a small instrument which can be played with the thumbs.

Key Questions:

Who did the main characters meet on their journey?

What ingredients are in the pancakes?

- What animals are in the story?
- How do the animals adapt to the heat?
- What was being sold at the markets?
- Why are the pancakes special?



See Inside Planet Earth

Key Vocabulary:

Barren : an area of land overgrown with dense forest and tangled vegetation, typically in the tropics

Sahara desert: this is a place in Africa and is the hottest place on earth.

Oasis: this is a patch in the desert where plants can grow because there's water.

Glaciers: these are rivers of ice that travel very slowly downhill. They carve out the rock along the way.

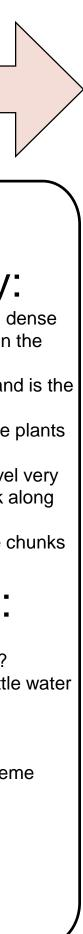
Icebergs: where ice melts away in large chunks and float away.

Key Questions:

Why is Antarctica classed as a desert? What animals will you find in the desert? How do plants and animals cope with little water in the desert?

- Why is Antarctica melting?
- Why do scientists go to Antarctica?

How to animals adapt to live in this extreme places?



Science

This term we will look at living things. We will learn that most living things live in habitats to which they are suited and describe how different habitats provide for the basic needs of different kinds of animals and plants and how they depend on each other.

We will identify and name a variety of plants and animals in their habitats, including microhabitats.

We will describe how animals obtain their food from plants and other animals, using the idea of a simple food chain, and identify and name different sources of food.

The children will also recap the common characteristics of all living things - movement, respiration, sense, growing, reproduction, excretion and the need for nutrition.

AT HOME: Explore your local environment and try to spot as many different habitats as you can. Maybe you can work out how each animal has adapted to where they live.


DT

The children will continue developing their textile skills, this time by using fabric and a loom to weave.



Children will learn about 'whole' and 'parts of a whole.' They will learn to identify 1/2 1/4 and 3/4 of an amount and object.

Circle $\frac{3}{4}$ of each set of objects.



 $\frac{3}{4}$ of 24 = _____

AT HOME:: Practise your KIRFs (Key Instant Recall Facts)



English



Reading

Please continue to practise reading regularly at home. It doesn't matter what the reading material is- comics, leaflets, books, poetry etc. It all counts. School reading books will also be sent home.

We aim to promote a love of reading in school and all of our learning comes from quality books.

Handwriting

We will continue practising letter formation and the positioning of letters using our handwriting lines. This will include letter joins. It is important that the children form their letters correctly as this can be the difference between working towards the expected standard or working at the expected standard at the end of the year.

Writing

In Year 2 this term, we will be reading "The Storm Whale." We will study the story structure so that we can retell and innovate the story..

The children will look at the structure and language used in the story. We will learn to write in sustained, sequences sentences to form paragraphs. We will learn to use past tense and write in third person consistently. The children's retell and innovation will include setting and character descriptions and will include some dialogue and phrases drawn from story language to add interest. We will learn to use exciting story language and descriptive phrases and even similes.

We follow a scheme Jigsaw called Jigsaw to focus on PSHE and RSHE in Year 2. The topic focus this is Relationships. The half term children will be working on friendships, showing and treating each other with respect and how to work through problems.

In this series of lessons the children will extend their knowledge of programming floor robots, e.g. Bee-Bots and create more complex programs to draw numbers and create a robot dance. They will learn more about algorithms and programs, and use logical thinking to plan out algorithms to solve given

Mathematics – Fractions and Time

What fractions are shown? What do you notice? Children will learn to tell the time to o'clock, half past, quarter past, quarter to and to the 5 minutes past $\bigcirc \bigcirc \bigcirc \bigcirc \bigcirc$ the hour $\bigcirc \bigcirc \bigcirc \bigcirc \bigcirc \bigcirc$ Match the clocks to the times. 0000 õõõõ 3 of 28 = _____ 10 minutes to 10 10 minutes past 2 10 minutes past 1

RSHE

Computing

Art

The children will produced a mixed media collage using the theme 'Extreme Environment' as inspiration.

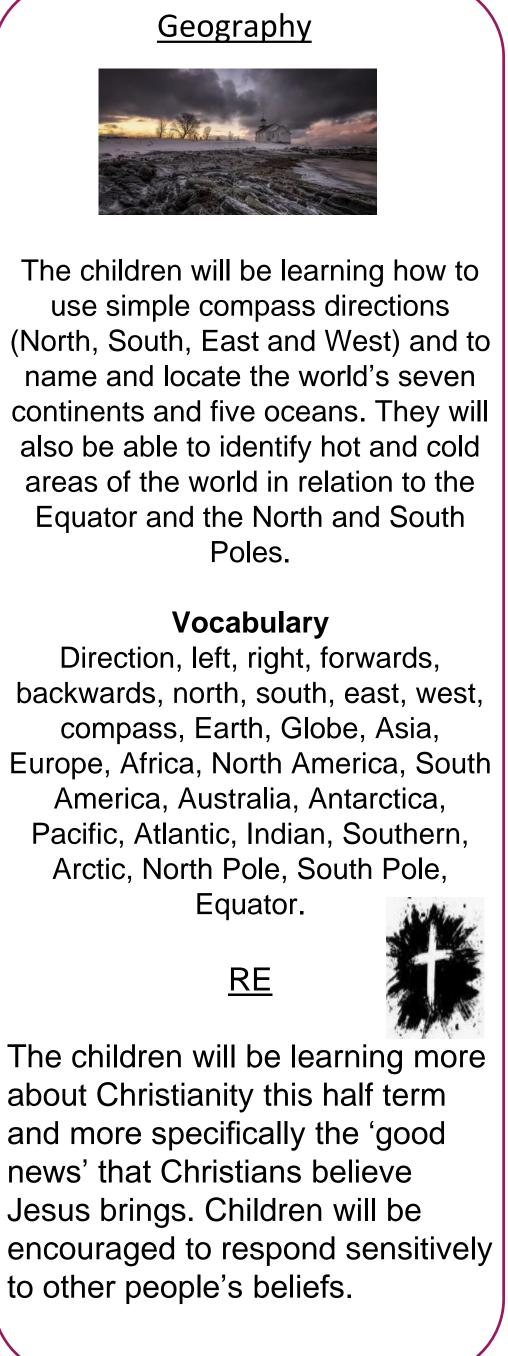


Music

During the summer term the children will: To use 'higher' or 'lower' to describe sounds To pitch-match simple phrases To explore vocal timbre To use graphic notation to represent pitch To play ascending and descending melodies on tuned percussion

To sing pentatonic songs. To begin to recognize pentatonic scales.





about Christianity this half term and more specifically the 'good news' that Christians believe Jesus brings. Children will be to other people's beliefs.

problems

Year 2 Summer 1

	Week 1	Week 2	Week 3	Week 4	Week 5	Week 6
	REVIEW W-a Adding suffix	REVIEW W-or Adding suffix	REVIEW W-ar Adding suffix	REV:EW Z(zsh) Adding suffix	REVIEW Éi Adding suffix	REVIEW L Adding suffix ASSESSMENT 4
	thought laughed magic, animals I've, I'll who two	where once couldn't only, baby floppy, every suddenly great	any many these small, bear boat boat home clothes	because we're everyone town how how through eyes, boy again	gone horse which pulled fly, why cried, find giant narrator	different pulled lived grandad morning, rabbit that's, things king, across along
E-book Titles	Review The witch factor Swans	Review The magic words	Review Miss Oh No and the magic wardrobe	Review Television Treasure land	Position for a taxi	Review Wild explorers The tiger

These are the sounds and words that your child should be able to read by the end of this half term. The e-book titles correspond to the sounds and words taught each week. These words will also be the weekly spells that will be checked on a Friday.

Key Instant Recall Facts

Year 2 | Summer 1

I know doubles and halves of numbers to 20. I know near doubles to 10.

By the end of this half term, children should know the following facts. The aim is for them to recall these facts instantly.

They should be able to answer these questions in any order, including missing number questions: e.g. double () = 10 or half of () = 3.

Doubles	Halves	Near doubles	
Double 1 is 2	Half of 20 is 10	If 1 + 1 = 2, then 1 + 2 =	
Double 2 is 4	Half of 18 is 9	because it's 1 more.	
3 + 3 = 6	Half of 16 is 8	If 2 + 2 = 4, then 2 + 3 =	
Double 4 is 8	Half of 14 = 7	because it's 1 more.	
5 + 5 = 10	Half of 12 = 6		
6 + 6 = 12	½ of 10 = 5	If 3 +3 = 6, then 3 + 4 =	
Double 7 is 14	½ of 8 is 4	because it's 1 more.	
Double 8 is 16	Half of 6 is 3	If 4 + 4 = 8, then 4 + 5 =	
Double 9 is 18	Half of 4 = 2	because it's 1 more.	
10 + 10 = 20	Half of 2 is 1	If 5 + 5 = 10, then 5 + 6 =	
		because it's 1 more.	

Top tips

The secret to success is practising little and often. Use time wisely. Can you practise these KIRFs while walking to school or during a car journey? You don't need to practise them all at once: perhaps you could have a fact of the day.

Songs and Chants – The children should know a chant for doubles to ten or there are chants online.

https://www.youtube.com/watch?v=At0quRa90rs doubles song https://www.topmarks.co.uk/maths-games/daily10 Level 2 - Doubles and Halves https://www.topmarks.co.uk/maths-games/hit-thebutton - Doubles/Halves https://www.bbc.co.uk/bitesize/articles/zrws47h near doubles

2 = 3 ore. 3 = 5 pre. 4 = 7 ore. 5 = 9pre. 6 = 11

